

SOLAR SAES 12 105

MODEL **SAES 12 105**

VOLTAGE 12

CAPACITY 107Ah @ 20Hr MATERIAL Polypropylene

BATTERY VRLA AGM / Non-Spillable / Maintenance-Free

COLOR Maroon

WATERING No Watering Required

IEC 61427 8+ Years Life





12 VOLT

PHYSICAL SPECIFICATIONS

MODEL NAME	TERMINAL TYPE	DIMENSIONS ^B INCHES (mm)			WEIGHT F LBS. (kg)	HANDLES	INSTALLATION ORIENTATION
0.50 /0./05		LENGTH	WIDTH	HEIGHT C	22 (24)		Horizontal
SAES 12 105	M8/LT	12.80 (325)	6.81 (173)	9.34 (237)	69 (31)	Molded Plastic	and Vertical

ELECTRICAL SPECIFICATIONS

VOLTAGE		CAPACITY A AMP-HOURS (Ah)			ENERGY (kWh)	INTERNAL RESISTANCE (mΩ)	SHORT CIRCUIT CURRENT (amps)	
12	10-Hr	20-Hr	48-Hr	72-Hr	100-Hr	20-Hr	4.00	2555
12	94	107	113	116	118	1.28	4.80	2555

CHARGING INSTRUCTIONS

CHARGER VOLTAGE SETTINGS (AT 77°F/25°C)				
SYSTEM VOLTAGE	12V 24V 36V			48V
Maximum Charge Current (A)	50% of C ₂₀			
Absorption Voltage (2.40 V/cell)	14.40	28.80	43.20	57.60
Float Voltage (2.25 V/cell)	13.50	27.00	40.50	54.00

Do not install or charge batteries in a sealed or non-ventilated compartment. Constant under or overcharging will damage the battery and shorten its life as with any battery.

CHARGING TEMPERATURE COMPENSATION

ADD	SUBTRACT
0.005 volt per cell for every 1°C below 25°C 0.0028 volt per cell for every 1°F below 77°F	0.005 volt per cell for every 1°C above 25°C 0.0028 volt per cell for every 1°F above 77°F

OPERATIONAL DATA

OPERATING TEMPERATURE	SELF DISCHARGE
-40°F to 140°F (-40°C to +60°C). At temperatures below 32°F (0°C) maintain a state of charge greater than 60%.	Less than 3% per month depending on storage temperature conditions.

RECYCLE RESPONSIBLY



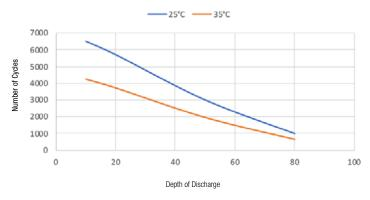




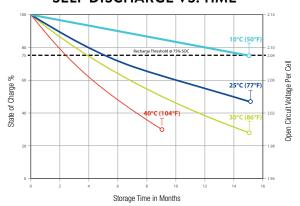
STATE OF CHARGE MEASURE OF OPEN-CIRCUIT VOLTAGE

PERCENTAGE CHARGE	CELL	12 VOLT
100	2.14	12.84
75	2.09	12.54
50	2.04	12.24
25	1.99	11.94
0	1.94	11.64

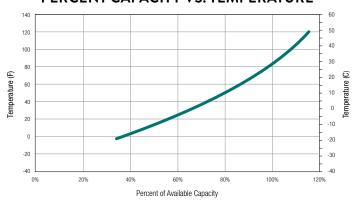
SOLAR CYCLE VS DEPTH OF DISCHARGE



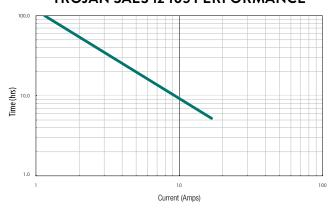
SELF DISCHARGE VS. TIME



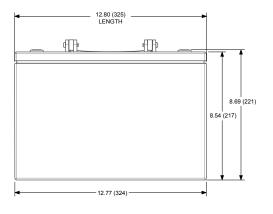
PERCENT CAPACITY VS. TEMPERATURE

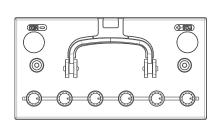


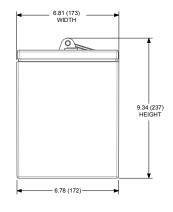
TROJAN SAES 12 105 PERFORMANCE



BATTERY DIMENSIONS (shown with M8, height is 10.19 (259) with LT)





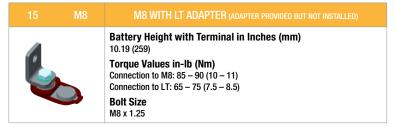


TERMINAL TYPE

15	M8
	Battery Height with Terminal in Inches (mm) 10.57 (268) Torque Values in-lb (Nm) Bolt: 85 – 90 (10 – 11)

- A. The amount of amo-hours (Ah) a battery can deliver when discharged at a constant rate at 86°F (30°C) for all rates and
- meramination and approximately an authority of particular when to according to a constant rate at 60 Type of to a maintain a voltage above 1.75 Wcell. Capacities are based on peak performance.

 Dimensions may vary depending on type of handle or terminal. Batteries should be mounted with 0.5 inches (12.7 mm) spacing minimum.



- Height taken from bottom of the battery to the highest point on the battery. Heights may vary depending on type of terminal.
- Terminal images are representative only.

 Batteries in storage should be charged when they decline to 75% State of Charge (SOC).

 Weight may vary.









Designed in compliance with applicable BCI, DIN, BS and IEC standards. Tested in compliance to BCI and IEC standards.

